	School of Architecture
	School of Engineering & Technology
AKTC KALSEKAR TECHNICAL CAMPUS	School of Pharmacy
Knowledge Resource & Re	elay Centre (KRRC)
AIKTC/KRRC/SoET/ACKN/QUES/2018-19/	Date:
School: <u>SoET-CBCS</u> Branch: <u>CIVIL</u>	ENGG. SEM: <u>IV</u>
To, Exam Controller,	

AIKTC, New Panvel.

Dear Sir/Madam,

x.

 χM

Received with thanks the following Semester/Unit Test-I/Unit Test-II (Reg./ATKT) question papers from your exam cell:

Sr.	Subject Name	Subject Code	For	mat	No. of
No.			SC	HC	Copies
1	Applied Mathematics- IV	CE-C401		1	02
2	Surveying- II	CE-C402	-	V	02
3	Structural analysis- I	CE-C403		~	02
4	Building design and drawing	CE-C404		~	02
5	Building Materials & Construction Technology	CE-C405		~	02
6	Fluid mechanics- II	CE-C406		~	02
			_		
			_		

Note: SC - Softcopy, HC - Hardcopy

(Shaheen Ansari) Librarian, AIKTC

5= E - Sem-IV - Choice Bosed - Mach/cive) Paper / Subject Code: 41201 / Applied Mathematics-IV

Duration - 3 Hours Total Marks : 80

7/5/19

(5)

(5)

(6)

N.B.:- 1. Question no 1 is compulsory. 2. Attempt any THREE questions out of remaining FIVE questions.

- Q.1 a) Write the dual of the given LPP Maximize $Z=4x_1 + 9x_2 + 2x_3$ Subject to: $2x_1 + 3x_2 + 2x_3 \le 7$, $3x_1 - 2x_2 + 4x_3 = 5$, $x_1, x_2, x_3 \ge 0$.
 - b) If X is a Random Variable with probability density function

 $f(x) = \begin{cases} kx : 0 \le x \le 2\\ 2k : 2 \le x \le 4\\ 6k - kx : 4 \le x \le 6 \end{cases}$

Find k, expectation and P(I sx s3)

A tyre company claims that the life of the tyres have mean 42,000 kms with standard deviation of 4,000 kms. A change in the production process is (5) believed to a result in better product. A test sample of 81 new tyres has a mean life 42,500 kms. Test at 5% level of significance that the new product is significantly better than the old one.

d)
Find the minimal polynomial of
$$A = \begin{bmatrix} 2 & 2 & 1 \\ 1 & 3 & 1 \\ 1 & 2 & 2 \end{bmatrix}$$
 Is A derogatory? (5)

Q.2 a) Use Big-M method to solve the following LPP (6) Minimize $z = 2x_1 + x_2$ subject to $3x_1 + x_2 = 3$, $4x_1 + 3x_2 \ge 6$, $x_1 + 2x_2 \le 3$, $x_1, x_2 \ge 0$

b) Find c^{-1} and 4^{-1} if $A = \begin{bmatrix} 3/2 & 1/2 \\ 1/2 & 3/2 \end{bmatrix}$.

c) Verify Green's theorem for $\int (3x^2 - 8y^2) dx + (4y - 6xy) dy$ where C is the (8)

closed curve given by $y = x^2, y = \sqrt{x}$.

Q.3 a) Prove that $\overline{F} = 2xyz^2i + (x^2z^2 + z\cos yz) / + (2x^2yz + y\cos yz)k$ is a conservative (6) field. Find ϕ such that $\overline{F} = \nabla \phi$. Hence find the work done in moving an π

object in this field from (0,0.1) to $(1,\frac{\pi}{4},2)$.

b) The standard deviations calculated from two random samples of sizes 9 (6) and 13 are 1.99 and 1.9. Can the samples be regard as drawn from the normal populations with same standard Deviations.
 (Given: F(0.025) = 3.51 with d. f. 8 & 12 and F(0.025) = 4.20 with d. f. 12 & 8.)

67562

Page 1 of 2

B25912C301HFF347F1A28BC8B6D03C6D

Paper / Subject Code: 41201 / Applied Mathematics-IV

- Find the index, rank, signature and class of the Quadratic Form C) (8) $x_1^2 + 2x_2^2 + 3x_3^2 + 2x_1x_2 - 2x_1x_3 + 2x_2x_1$ by reducing it to canonical form using congruent transformation method.
- Q. 4 a) Evaluate $\iint \widetilde{F} \cdot d\widetilde{S}$ where $\widetilde{F} = (2xy + z)i + y^2 / -(x + 3y)k$ and S is the closed (6) surface bounded by x = 0, y = 0, z = 0, 2x + 2y + z = 6.
- b) Verify Cayley-Hamilton theorem for $A = \begin{bmatrix} 1 & 2 \\ 2 & 2 \end{bmatrix}$ and hence find $2.(^{4}-5.4^{3}-7.4+61)$
- c) A sample of 400 students of under-graduate and 400 students of post- (8) graduate classes was taken to know their opinion about autonomous colleges.290 of the under-graduate and 310 of the post-graduate students favoured the autonomous status. Use chi-square test and test that the opinion regarding autonomous status of colleges is independent of the level of classes of students.
- Q.5a) Prove that $\nabla \times \left[\frac{\hat{a} \otimes \hat{r}}{r^3} \right] = \frac{-\hat{a}}{r^3} + \frac{3(\hat{a} \bullet \hat{r})\hat{r}}{r^3}$ (6)
 - Show that the matrix A= $\begin{vmatrix} 3 & -1 & 1 \\ -1 & 3 & -1 \\ 1 & -1 & 3 \end{vmatrix}$ is diagonalizable and hence find the (6)b)

transforming matrix and diagonal matrix.

- Ten school boys were given a test in statistics and their scores were 01 recorded. They were given a month special coaching and a second test was (8) given to them in the same subject at the end of the coaching period. Test at 5% level of significance, if the marks given below give evidence to the fact that the students are benefited by coaching
 - Mark in test 1: 70 68 56 75 80 90 68 75 56 58 Mark in test 2: 68 70 52 73 75 78 80 92 54 55
- In a sample of 1000 cases, the mean of a certain test is 14 and Standard Q 6 a) Deviation is 2.5. Assuming the distribution to be normal, find (6)[] how many students score between 12 & 15. 2] how many score above 18.
 - Evaluate by Stoke's theorem $\int_C xy \, dx + xy^2 \, dy$, where C is the square in (6) b). the xy-plane with vertices (1, 0),(0,1),(-1,0),(0,-1),

(8)

Using duality solve the following L.P.P. E)

Minimise $z = 0.7x_1 + 0.5x_2$

subject to $x_i \ge 4, x_2 \ge 6, x_i + 2x_2 \ge 20, 2x_i + x_2 \ge 18$

 $X_1, Y_{nest_1} \ge 0$.

67562

Page 2 of 2

B25912C301BFF34771A28BC8B6D03C6D

Paper / Subject Code: 40402 / Surveying - II

5. E- sem-IV - choice based - avil

[3 Hours] Marks: 80

N.B: . Question No.1 is compulsory:

- Solve any three questions out of the remaining questions.
- ٠ Assumptions, if any, should be clearly stated. Draw sketches wherever required,

01

(Solve Any four sub-questions. Each carries 05 marks)

- a) Explain the field procedure to set out a simple circular curve by Rankine's method of deflection angles.
- b) Describe the roles and responsibilities of Survey of India department.
- c) Write a note on Remote Sensing and its applications in Civil Engineering.
- d) Draw the format of a 7/12 Abstract and state the data mentioned in it.
 - e) Explain the working of a handheld GPS receiver.

02

- a) Two tangents intersect at a chainage 1950 m, the deflection angle being 38% 12 Calculate all the necessary data for setting out a curve with a radius of 350 m by Rankine's method. Take Peg Interval as 30 m.
- b) Two straights AB and BC intersect at a chainage of 2520 nr. The deflection 0.8 angle is 520. It is proposed to insert a circular curve of radius 340 metres between two transition curves of length 85 metres each. Calculate all the elements required to set out the curves.

03

- a) A downgrade of 2.5% is followed by an upgrade of 3.5%. The RL of point of intersection is 350 m & its chainage is 1400 m. A vertical curve of 200 m length is to be introduced to connect the two grades. If the peg interval is 20 m. Calculate the elevations of the points on the curve using tangent correction method. Tabulate the results.
- b) What do you understand by setting out of a work? Explain the procedure for 08 setting out a building.
- (20)a) Explain Any one of the following projects in detail ; 10 i): Radial contouring. ii) Profile levelling.
 - b) Explain stepwise procedure of collecting the data of a traverse ABCD using 10 Total station including the initial temporary adjustments.

0.5

04

(20)

Mention the general and Civil Engineering specific applications of GPS. a. 10 The meridian altitude of a star was observed to be 64º36'20" on a certain day. b 05 the star lying between the zenith and the equator. The declination of the star was 26º12*10"N. Find the latitude of the place of observation. State the duties and responsibilities of a Tehsildar. C. 05

Page 1 of 2

FE0BA4/96CD978645FE710C55C0D3B1E3

(20)

(20)

(20)

12

13/5/11

Paper / Subject Code: 40402 / Surveying - II

Q 6.

- a) Explain spatial and non-spatial data in GIS. Enlist names of few GIS 08 softwares.
- b) A section line AB appears to be 10.16 cm on a photograph for which the focal 07 length is 16 cm, the corresponding line measures 2.54 cm on a map which is to a scale 1/50,000. The terrain has an average elevation of 200 m above mean sea level. Calculate the flying altitude of the aircraft, above mean sea level, when the photograph was taken.
- c) Explain the working principle of EDM.

05

(20)

SE-SEIN- 11 - Charle Based - Civi) Paper / Subject Code: 40403 / STRUCTURAL ANALYSIS I

(3 Hours)

Maximum Marks-80

5

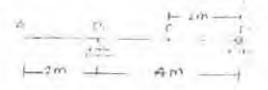
5

NB:

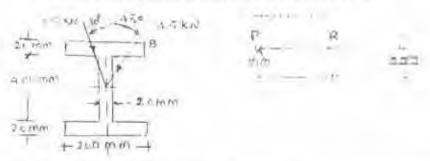
- I. Q. No. 1 is compulsory. Attempt any three out of remaining five questions.
- 2 Figures to the right indicate full marks.
- 3 Assume suitable data if necessary but justify the same.
- 4 Draw neat sketches wherever necessary.

Q.1 Attempt any four questions.

- (a) Write Moment Area Theorems I & II, giving neat sketches.
- (b) Differentiate between symmetrical & Unsymmetrical bending, giving 5 suitable examples.
- (c) State and explain-(i) Maxwell's theorem (ii) Betti's theorem
- (d) Define the term 'Strain Energy' and state its expression for (i) Axial 5 force (ii) Bending moment (iii) Shear force and (iv) Torsion
- (e) Explain the necessity & function of stiffening girder in a Cable-5 Suspension bridge.
- (f) For the beam shown in figure draw the qualitative influence line 5 diagram (ILD) for (i) BM at C (ii) SF at section taken, just to the right of support B.



- Q.2 (a) A simply supported beam of span PQ = 6 m is subjected two point loads 15 10 KN and 45 KN applied at mid span point R through two different planes as shown in I-section of the beam. Find-
 - (i) Resultant plane of loading
 - (ii) Location of neutral axis.
 - (iii) Nature and magnitude of maximum stress at corner B.



Q.2 (b) For the rigid jointed plane frame ABCD loaded as shown in figure-

10

- (i) Find support reactions.
- (ii) Draw Free body diagram (FBD) of all members.

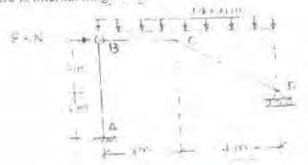
71304

Page 1 of 4

D06FBA1142B8E6298C01453C505B0E2C

Paper / Subject Code: 40403 / STRUCTURAL ANALYSIS I

(iii)AFD, SFD and BMD for the frame indicating salient points. Note that there is internal hinge at "B"



Q.3 (a) A 3-hinged symmetrical circular arch of span 30 m and central rise 6 m is 10 subjected UDL of 12 KN/m over the entire span. Determine-

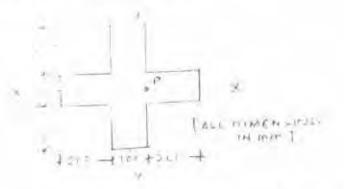
(i) Support reactions,

(ii) BM, NT and RSF at left quarter span point

Also draw BMD for the arch clearly indicating the location & magnitude of maximum bending moment.

(b) Figure shows the **plus** cross section (symmetrical) of a column which is 8 10 m long with both ends hinged. This column is subjected to a load of P = 600 KN applied at an eccentricity of 50 mm from the axis of column.

Determine the extreme fibre stresses if E = 150 GPa for column material. Also sketch the stress distribution diagram.



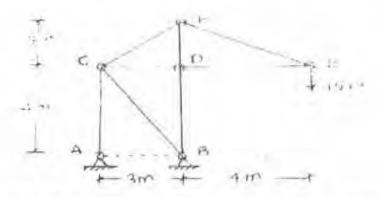
- Q.4 (a) A non-prismatic cantilever beam ABC fixed at 'A' with AB = BC = 3 m is 10 having flexural rigidity 2E1 & EI respectively. It is subjected to UVL having zero intensity at B and maximum 12 KN/m at C. Using Moment Area Method or Conjugate Beam Method, determine slope at 'B' and deflection at free end 'C' in terms of El
- Q.4 (b) A pin-jointed frame loaded and supported as shown in figure. Determine 10 horizontal deflection of joint 'E'. Take AE = constant for all the members. Use unit load method or any other suitable method.

Page 2 of 4

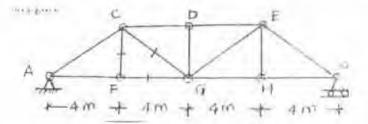
006FBA1142B8E6298C01453C505B0E2C

71304

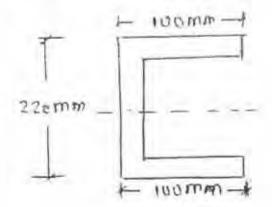
Paper / Subject Code: 40403 / STRUCTURAL ANALYSIS I



Q.5 (a) Draw ILDs for axial force in member CG, FG and CF of a through type 6 bridge truss shown in figure.



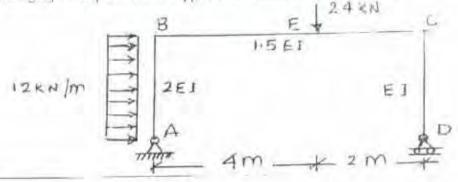
(b) Define the term 'Shear Centre' and its importance in structural analysis. 5 Also locate clearly the shear centre for a thin walled channel section shown in figure. Take uniform wall thickness as 8 mm.



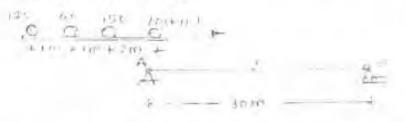
006FBA1142B8E6298C01453C505B0E2C

Paper / Subject Code: 40403 / STRUCTURAL ANALYSIS I

(c) Using Virtual Work Method, determine the horizontal deflection of joint B 9 in a rigid jointed plane frame supported & loaded as shown in figure.



- Q.6 (a) A simply supported girder of span 30 m is traversed by a system of wheel 12 loads 120 KN, 60 KN, 150 KN & 70 KN spaced at 1 m. 1 m & 2 m respectively, moving from left to right with 70 KN leading load as shown in figure. Determine-
 - (i) Maximum positive & negative SF at mid span section.
 - (ii) Maximum BM at mid span.



(b) A suspension cable of span 120 m & central dip 12 m carries UDL of 10 8 KN/m over the entire span. Find the forces transmitted to the supporting pier-


(i) If the cable passes over a smooth pulley fixed on the top of pier

(ii) If the cable is clamped to a saddle with smooth rollers mounted on the top of pier.

For each of the above cases the anchor cable is inclined at 30° angle with horizontal.

71304

Page 4 of 4



A.P.M. My (port m. sapid that.) 12 201 (V.A. Tiluan) B=2.13 Shaikh mikhat 15-19 4 (-4+5) : to: 4 312 9 B=208 Schoil Kain E-302 torulehter sie B=206c Africanalus 83 B-30 Marine Wan 4 as pr 1715119 4:08 pm Æ 17+1-5/19 Haute (La) うちち

150

SE-Sem-LY-Choice Based - UN) Paper/Subject Code: 40404/Building Design & Drawing

23/57 19

	N	(4 Hours)	fTot	al Marks: 80]
	N.	3. : (1) Question No. 1 is compulsory.	· · · ·	
		(2) Answer any three questions from rer(3) Assume suitable data if required and		
T.		It is proposed to construct a Boys Hostel	building as (G+1) RCC framed	structure
		with the following requirements.	outfulling as (or 1) recentance	an deraie
		1) 2 Seated Rooms	10 nos -each 15 m ²	
		2) 3 Seated Rooms	10 nos -each 25 m ²	
		3) Guest Room	-20 m^2	
		Entrance and Reception	- 20 m ²	
		5) Hostel Warden Room	- 15 m ²	
		6) Indoor Games	- 35 m ²	
		7) TV/Audio Room.	- 40 m ²	
		8) Newspapers & Magazines	- 30 m ²	
		9) Kitchen	-40 m^2	
		10) Dining Area Provide passage toilet Deplement toilet	+ 120 m ²	
		Provide passage, toilet, Dog legged stairca to floor height as 4 m.	ise, etc. as per the bye-laws. As	sume floor
		Draw with suitable scale		
		i) Draw the ground floor plan	00	17
		ii) Draw the line plan of first floor.		15
		in orally meanine plan of mor need.		3
2.		It is proposed to construct a Residential Bu	ingalow as (G+1) R.C.C frame	d structure
		with the following requirements.	agentical for the function	a off details
		a) Living Room	-24 m ²	
		b) Master Bedroom with A.T	- 20 m ²	
		c) Bed Room	- 18 m ²	
		d) Kitchen	-12 m^2	
		c) Dinning Area	- 14m ²	
		f) Guest Room	- 15 m ²	
		Provide entrance porch for vehicle par	king, verandah, staircase, passa	ige and
		sanitary units as per byelaws.		
		Assume floor to floor height -3.3 m.		
		i) Draw the Ground Floor plan.		15
		ii) Draw the line plan of first floor.		.05
3		Draw the Sectional Elevation for the Boys	Hostel you have planned in Q.n	iol. 20
4	(a)	Explain all types of pitched roof in detail,	with proper diagrams	10
	(b)	Write principles of planning for Residential		10
-	ACK.			
5.		Draw Two -point perspective for the Boys	Hostel you have planned in Q.n	o.1 20
б.	(a)	Explain various types of Staircases with pro-		10
	(b)	Explain Sun path diagram & Wind rose dia	gram with sketches.	10

58876

32D6CAE73823A2A9FE2C2E7C15CB4E19

1



SE-Sem-IV - Choice Based - Civil Paper / Subject Code: 40405 / Building Materials & Construction Technology

(03 HOURS) TOTAL MARKS: 80 Instructions : (1). Question No .1 is compulsory (2) Answer any three questions from the remaining questions. (3) Each full question carries 20 marks. (4) Assume suitable data, if needed and state it clearly, Q.I Attempt any four Enlist in detail classifications of engineering materials. 11 (05M) What is the effect of 'Bulking of sand & Water absorption of CA on the b (05M) concrete mix proportioning. State the elastic properties of hardened concrete and explain any one of C (05M) them in brief. Explain defects in timber due to seasoning with neat sketch. d. (05M) Draw Queen closer & King closer sketches with dimensions in case of e . (05M) standard brick. f Which field tests are conduct in the field on cement? (05M) Which IS code is required to perform compressive strength test on burnt clay (O.2 a) (10M)brick? Explain step by step procedure to determine compressive strength of brick in the lab as per IS code. b) Which IS code is required to perform compaction factor test? Calculate how (10M)much quantities of ingredients of concrete in "Kg." are required to perform this test in the lab? If the nominal mix proportions for M20 grade of concrete by ratio are 0.6:1:1.67:3.33. Take internal dimensions of the upper hopper as . top diameter = 254 mm, bottom diameter = 127 mm & height = 279 mm and also take density of concrete = 2350 Kg/m3. (0.3 a) State the physical properties of OPC as per IS code? Explain in brief Standard (06M) Consistency of cement and give applications of it. b) What are the various applications of cement mortar? (04M) c) Explain in-detail, how will you decide dosage of chemical WRA's to enhance (10M): the properties of concrete by reducing W/C ratio of the mix. Plot graph of it. a) Describe English bond in case of single brick wall in brief with labeled 0.4(10M) sketches. b) Enlist the various types of pointing of masonry work and explain any one of (06M) them with sketch. c) Define cladding. Explain 'Attached system' of installation method of cladding. (04M)Q.5 a) Design M25 grade of concrete for flexure in accordance with 1S 10262, for the (12M) following data: Design Parameters : Data On Material : $f_{ck} = 25 \text{ MPa}$ Cement used : OPC. MSA = 20 mmSpecific Gravity of Cement : 3.15 Shape of CA : Angular Specific Gravity of FA : 2.65 Degree of Workability : 0.78 of CF. Specific Gravity of CA : 2.71 Degree of Quality Control : Very good CA :20 mm & 10 mm size in 60:40 ratio. Degree of Exposure : Moderate. FA (Sand) : Confirming to zone-I (08M) Explain the Wedging method of quarrying of stone with neat labeled sketch. (10M)

71347

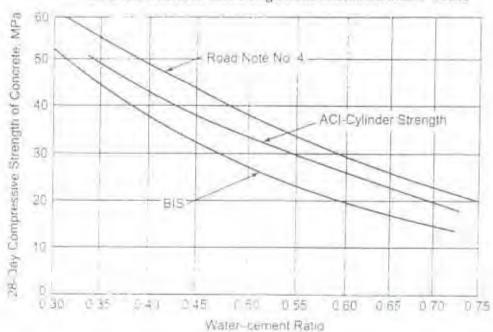
Page 1 of 3

Paper / Subject Code: 40405 / Building Materials & Construction Technology

Q.6 a) Explain with neat labeled sketch "Couple roof".

b) Explain "Marble Flooring".

c) Draw a neat labeled sketch of D.P.C. treatment for ground flooring.



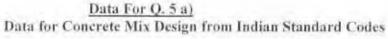


Table 1: Values of 'k' OR 'f'

Percentage of results below the characteristics strength	Values of 'k' OR 't	
50	0	
16	1.00	
10	1.28	
5	1.65	
2,5	1.96	
1	2.33	
0.5	2.58	
0,0	Infinity	

Table 2 : Suggested Values of Standard Deviation

(05M)

(05M)

Grade of	Standard deviation for different degree of control in N/mm ²			
Concrete	Very good	Good	Fair	
MIO	2.0	2.3	3.3	
M15	2.5	3.5	4.5	
M20	3.6	4.6	5.6	
M25	43	5.3	6.3	
M30	5.0	6.0	7.0	
M35	5.3	6.3	7.3	
M40	5.6	6.6	7.6	
M45	6.0	7.0	8.0	
M50	6.4	7,4	8.4	
M55	6.7	7.7	8.7	
M60	6.8	7.8	8.8	

Paper / Subject Code: 40405 / Building Materials & Construction Technology

Maximum size of aggregate (mm)	Percentage of Entrapped air (%)
10	3.0
20	2.0
40	1.0

Table 3 : Ap	proximate Air	Content
--------------	---------------	---------

Table 4: Minimum cement content, maximum water-cement ratio & minimum concrete grade (20 mm nominal max. size of aggregates)

Exposure	Reinforced Concrete				
	Min cement content (kg/m3)	Max. free water-cement ratio	Min. concrete grade		
Mild	300	0.55	M20		
Moderate	300	0.50	M25		
Severe	320	0.45	M30		
Very Severe	340	0.45	M35		
Extreme	360	0.40	M40		

Table 5: Approximate sand & water content	per m3 of concrete*
---	---------------------

Grade	Nominal size of	Water content	Sand as % of	Remarks
Up to	10	208	40	Sand zone II.
M35	20	186	35	water-cement
	40	163	30	ratio = 0.6,
Beyond	10	200	28	Compaction
M35	20	180	25	Factor = 0.8

* These values apply to the conditions given in the remarks column. For other conditions, corrections are to be applied as per Table 6.

Table 6: Corrections to the values given in <u>Table 5</u>, to be applied for conditions other than those given in the remarks column of Table 5.

Change in conditions other than those given in Table 5	Correction for water content	Correction for sand content in total aggregates
Sand conforming to zone I, III or IV	0	+1.5 for zone I. - 1.5 for zone III, - 3.0 for zone IV
Increase or decrease in compacting factor value by 0.1 (for workability)	±3%	0
Each 0.05 increase or decrease in water-cement ratio	0	±1%
For rounded aggregates (gravel)	- 15 kg/m ³	- 7%

5E-Jem-IV-Choice Based-UNI Paper / Subject Code: 40406 / Fluid Mechanics -II

(140)

(3 Hours)

(Total Marks : 80)

- N.B: 1) Question no 1 is compulsory.
 - 2) Attempt any three questions out of remaining five questions.
 - 3) Assume any additional data if necessary and state clearly.
 - 4) Draw neat figures as required.
- 1. Answer any 4 of the following.
 - a. Derive Dupit's Equation.
 - b. Explain different steps in solving distribution network by Hardy Cross method.
 - e. Explain boundary layer separation and its control measures.
 - d. Explain propagation of pressure waves in a compressible fluid.
 - e. Explain kinetic correction factor and momentum correction factor.
 - f. Explain Prandlt's mixing length theory.
- a. In a pipe of 300 mm diameter, the centre line velocity and velocity at a point 2.3 m/s 10 and 2 m/s resp. Assuming the flow in pipe to be turbulent find discharge through the pipe, co-efficient of friction, height of roughness projections.
 - b. An aeroplane is flying at 1000 km/hr through still air having a pressure of 10 78.5 kN/m² (abs) and temp. 8 °C. Calculate on stagnation point on the nose of plane
 1) Stagnation Pressure 2) Stagnation Temp. 3) Stagnation Density. Take R = 287 J/kg K and k = 1.4.
- 3 a. Two sharp ended pipes of diameter 50 mm and 100 mm resp. each of length 100m 10 resp. is connected in parallel between two reservoirs which have a difference of level of 10m. If friction factor for each pipe is 0.32 ,calculate :-
 - 1) Rate of flow for each pipe
 - The diameter of single pipe 100 m long which would give the same discharge, if it were substituted for the original two pipes.
 - b. Derive Prandlt's universal velocity distribution for turbulent flow in pipes.
 10
- 4 a. A siphon of diameter 200 mm connects two reservoirs having a difference in 10 elevation of 12m. The total length of siphon is 600 m and the summit is 4m above the water level in the upper reservoir. If the separation takes place at 2.8 m of water absolute, find the maximum length of siphon from upper reservoir to the summit. Take f=0.004 and atmospheric pressure=10.3 m of water.

60500

Page 1 of 2

97055B49C1701790A0814FBC5BAFB408

20

Paper / Subject Code: 40406 / Fluid Mechanics -II

b. Water is flowing in a pipe of 140mm diameter with a velocity of 2.5 m/s. When it is 04 suddenly brought to rest by closing the valve. Find the pressure rise assuming pipe is elastic. E=206 GN/m². Poisson's ratio= 0.25,

K for water = 2.06 GN/m^2 Pipe wall is 5mm thick.

- c Explain Hydraulic Gradient Line and Total Energy Line.
- a. A lubricating oil of viscosity 1 poise and sp.gr.0.9 is pumped through 30 mm 10 diameter pipe. If the pressure drops per meter length of pipe is 20 kN/m².
 Determine 1) the mass flow rate in kg/min 2) the shear stress at the pipe wall 3) Reynolds number of flow 4) The power required per 50 m length of the pipe to maintain the flow.
 - b. The velocity distribution in boundary layer is given by

$$\frac{u}{u} = 2(\frac{y}{\delta}) \cdot (\frac{y}{\delta})^2$$

 δ =boundary layer thickness

Calculate the displacement thickness, momentum thickness and energy thickness.

a. Experiments were conducted in a wind tunnel with a wind speed of 60 km/hr on a 10 flat plate of size 2m long and 1 m wide. The density of air is 1.15kg/m³. The coefficient of lift and drag 0.75 and 0.15 resp. Determine : 1) Lift Force 2) Drag force 3) Resultant force 4) Direction of resultant force

5) Power exerted by air on plate.

- b. In a rough pipe of diameter 0.5 m and length 4400 m water is flowing at the rate of 6 0.5 m³/s. If the average height of roughness is 0.48 mm, find power required to maintain this flow.
- e Explain Hydraudynamically smooth and rough boundaries.

4

Page 2 of 2

97055B49C1701790A0814FBC5BAFB408

10

06